Features & Specification

DUALTAP DT3020

dualtap Hot & Chilled Water Tap

in sink erator

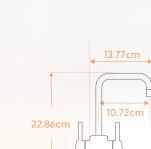


Product Code: DT3020-CH

- Instant filtered near boiling and filtered chilled water.
- · Gentle touch, two lever dispenser
- Spring loaded return safety mechanism
- · Elegant swivelling spout. Tap insulated from heat.
- Tap mounted on either the kitchen work surface or sink. (35mm-38mm hole required in bench)
- Reduce chlorine, lead, and other unpleasant tastes, chemicals and odours from the water.
- Easy to install 2.5 litre stainless steel NeoTank.
- · Easy to install 5 litre NeoChiller
- · Both tanks plug directly into electrical sockets close to appliance.
- 3-Year Warranty.

Please note these products are for domestic use only and the warranty is void if installed in a commercial application.





9.91cm

Product Code: DT3020-MBLK



NeoTank®, NeoChiller®, filter and full installation kit included.

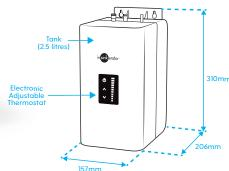
in sink erator. dualtap

NeoTank[®] Specifications





- NeoTank is only about the size of a toaster, making it easy to hang on the back wall under your kitchen bench with minimum fuss.
- The 2.5 litre capacity is easily sufficient for most kitchen tasks while reducing the heating requirement and saving you energy costs.
- · Finger-tip control with a touch-panel display for precise temperature adjustment.
- · Able to run on a standard electrical circuit drawing 5.6AMPs with an element size of 1.3KW.
- · Quiet, energy-efficient operation.
- · Easy installation with tool-free connections and dry-start protection.
- · Standard 3-pin plug that plugs straight into a wall socket.





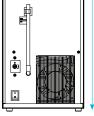
NeoChiller[®] Specifications





- Small, compact domestic chiller unit
- Designed for easy installation under the kitchen sink
- Dispenses up to 7 litres per hour of cold, still water between 3°C and 10°C
- · Filtered to remove impurities and odours, without affecting the waters natural mineral content
- \cdot Ice-bank cooling technology for optimum performance
- · Standard 3-pin plug that plugs straight into a wall socket.
- CE approved





260mm

IMPORTANT NOTICE

Remove red pug from ICE BANK FILL port (C). Connect plastic tube to this port an the other end to the Y fitting (smaller side). Turn on water supply and fill ice

bank use fill marking. When full remove

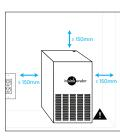
plastic tube from chiller and insert plug

-

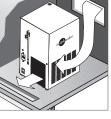
X

Ô

•. 💽







It is recommended to have cabinetry vented to create adequate air-flow.

ow 35 to 38mm



in sink erator dualtap

dualtap.co.nz

For more information contact Parex Industries Limited on Tel: 0800 200 510 or email: info.parex@whirlpool.com

