## **Features & Specification**







Chrome Finish Product Code: CHJUNO-CH

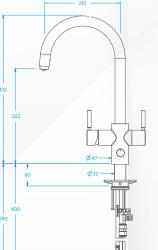
- Filtered chilled water from push button
- Filtered near-boiling water
- Standard hot and cold water lever
- Easy to replace existing kitchen mixer
- Made from high quality DZR Brass
- Tap designed and made in Italy
- Safety lever on near boiling tap
- Requires mains water pressure
- · Complete installation kit supplied
- 5-year in-home warranty Residential only
- WaterMark certified
- WELS certified

Please note these products are for domestic use only and the warranty is void if installed in a commercial application.





Black Finish Product Code: CHJUNO-JB Brushed Finish Product Code: CHJUNO-BR



ITALIAN TAPWARE





NeoTanks, NeoChiller, fliters & full installation kit included.

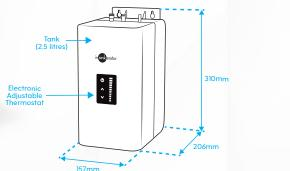
in sinkerator multitop chilled \*

### NeoTank<sup>®</sup> Specifications





- NeoTank is only about the size of a toaster, making it easy to hang on the back wall under your kitchen bench with minimum fuss.
- The 2.5 litre capacity is easily sufficient for most kitchen tasks while reducing the heating requirement and saving you energy costs.
- Finger-tip control with a touch-panel display for precise temperature adjustment.
- Able to run on a standard electrical circuit drawing 5.6AMPs with an element size of 1.3KW.
- Quiet, energy-efficient operation.
- Easy installation with tool-free connections and dry-start protection.
- Standard 3-pin plug that plugs straight into a wall socket.



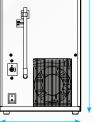


### NeoChiller<sup>®</sup> Specifications

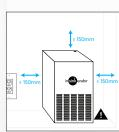


- · Small, compact domestic chiller unit
- · Designed for easy installation under the kitchen sink
- Dispenses up to 7 litres per hour of cold, still water between 3°C and 10°C
- · Filtered to remove impurities and odours, without affecting the waters natural mineral content
- · Ice-bank cooling technology for optimum performance
- · Standard 3-pin plug that plugs straight into a wall socket.
- CE approved





260mm



Placement guide with minimum clearances for NeoTank installation.



Remove red pug from ICE BANK FILL port (C). Connect plastic tube to this port an the other end to the Y fitting (smaller side). Turn on water supply and fill ice bank use fill marking. When full remove plastic tube from chiller and insert plug

**④ 篇** 

:





# in sink erator chilled \*

### multitapchilled.co.nz

WaterMark Certified

For more information contact Parex Industries Limited on Tel: 0800 200 510 or email: info.parex@emerson.com

